HSB-100-80-A



#### **Description**

Verderhus stainless steel screw centrifugal pumps combine the best features of centrifugal and positive displacement pumps. They define a new standard for low head, high flow pumps. The Verderhus pumps have a large clearance screw impeller, which gently feeds product into the pump chamber. This allows the product to be efficiently transferred into the discharge line and allows for large solids to be easily pumped. The screw design impeller is ideal for high solid contents and viscuous liquids. It produces a high efficiency, low NPSHr pump, lowering both energy usage and operational costs, generating a lower overall cost of ownership.

### Features and benefits

- → Large solid handling with <10% sludge, <30% slurry
- → Gentle, low shear pumping, meaning lesser damage to the fluid
- Low energy use compared to other technologies
- Low abrasive wear meaning reduced maintenance costs
- Corrosion resistant stainless steel for aggressive chemical handling

#### **Technical data**

Ambient operating temperature	-5 to 40 °C	Max viscosity	3000 cP
Fluid temperature	-20 to 100 °C	Maximum solid size	64 mm
Maximum pump noise	up to 70 dB	Solid content percentage	Sludge: 10% - Slurry: 30%
Max. flows	115 m³/h	Max. head	34 mwc



HSB-100-80-A

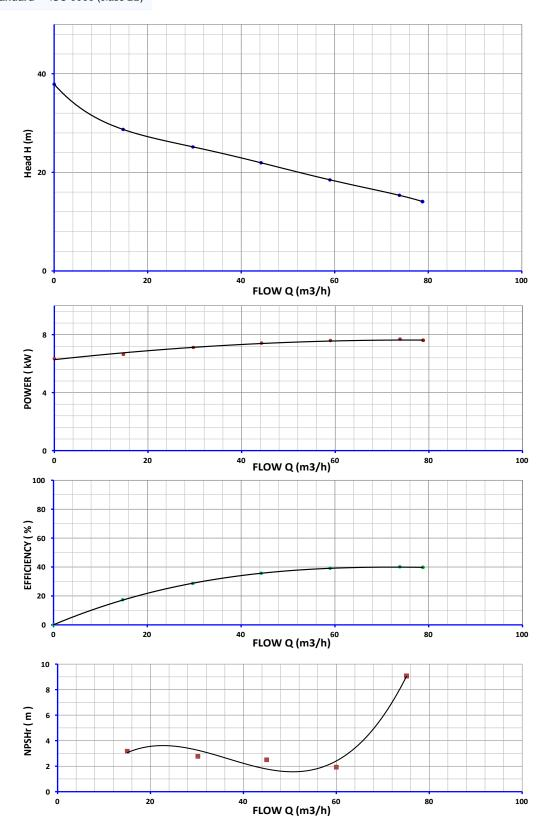
### Performance curve

 Pump Type
 100-80 A

 Speed
 2950

Test Standard ISO 9906 (class 2B)



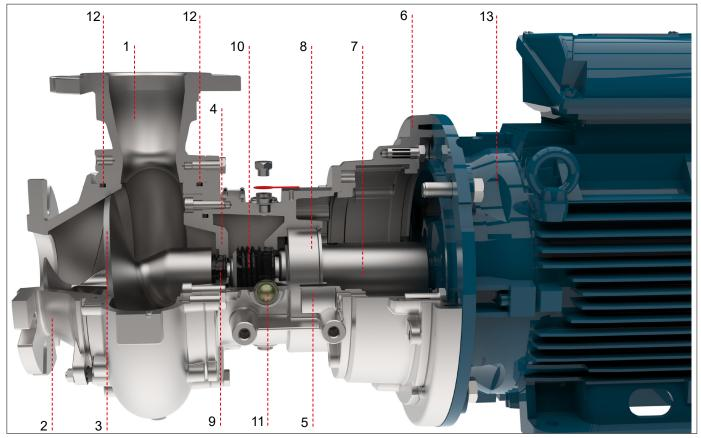


HSB-100-80-A



Item No.	Description	Standard Materials / Dimensions		
1	Impeller housing/Cone*	Stainless Steel 1.4408 (316) (Nitrided)		
	Suction flange	DN100 PN10		
	Discharge flange	DN80 PN10		
2	Intake Socket*	Stainless Steel 1.4408 (316) (Nitrided)		
3	Impeller*	Stainless Steel 1.4408 (316) (Nitrided)		
4	Cooling Flange*	Stainless Steel 1.4408 (316) (Nitrided)		
5	Bearing housing*	Stainless Steel 1.4408 (316) (Nitrided)		
6	Transition flange	Stainless Steel 1.4408 (316)		
7	Drive shaft	Stainless Steel 1.4435 (AISI 316L)		
8	Bearing	Single Row Deep Groove Ball Race-Sealed for Life		
9	Mechanical seal-product side	Silicon Carbide/Silicon Carbide/VITON		
10	Mechanical seal-motor side	Carbon/Ceramic/NBR		
11	Oil Chamber	Industrial gear oil 150		
12	O-rings material	FPM		
13	Motor options and overall pump weight (WEG W22 IE3 motors)	With IEC100 Motor: 122 Kg With IEC112 Motor: 127 Kg With IEC132 Motor: 170 Kg		
	Mounting frame	Steel S275 JR		

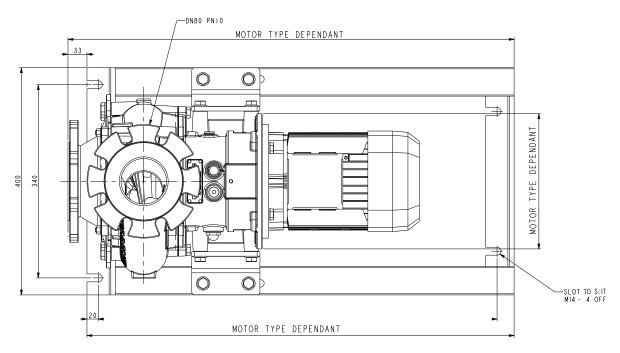
<sup>\*</sup> Impeller housing, Intake socket, Impellers, Bearing housing and Cooling flange will now be Nitrided as standard to increase wear resistance and surface hardness.

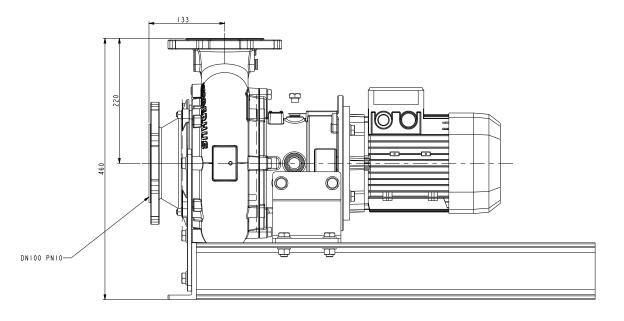


HSB-100-80-A



### **Dimensions**





All dimensions are in mm.

All dimensions and weights are for guidance only.





